













Eastwood Homes continuously strives to improve our product; therefore, we reserve the right to change, modify, or revise architectural details and designs without notice. Our brochures and images are for illustration only, are not drawn to scale, and may include optional features that vary by community. Room dimensions are approximate. Please see contract for additional details.

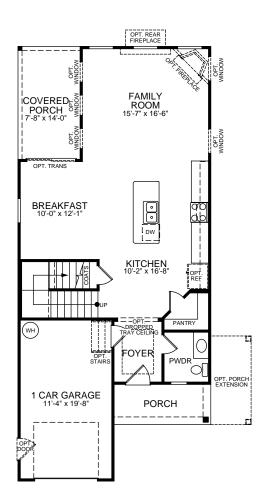




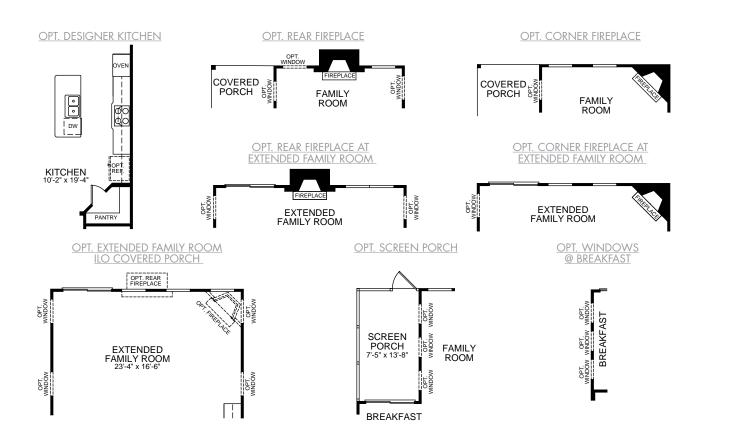
## The Whitlock

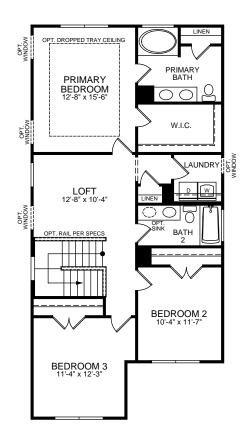
3 Bed / 2.5 Bath 1 Car Frant Entry Garage on Slab The Whitlock • First Floor Plan

Second Floor Plan

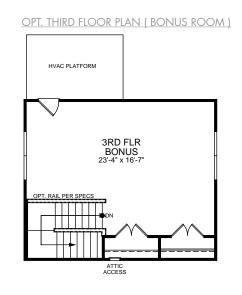


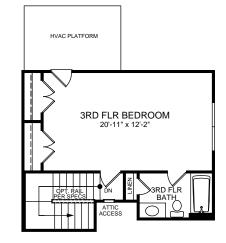
## First Floor Options



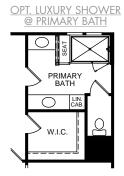


Third Floor Options

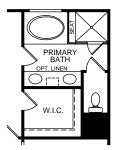








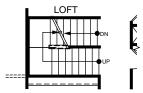
OPT. LUXURY PRIMARY BATH



OPT. 5 PC. @ PRIMARY BATH



STAIRS TO OPT. THIRD FLOOR



OPT. THIRD FLOOR PLAN (BEDROOM/BATH)